Michael Nolan @GLOBALDAIRYTRADE



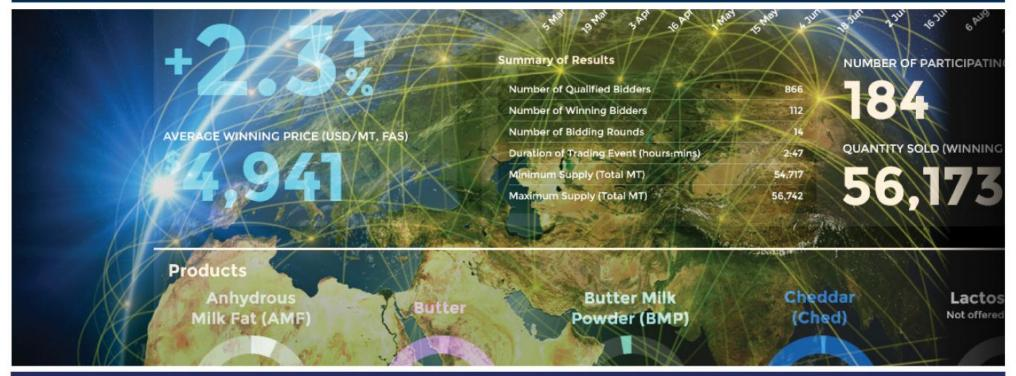
Come il GlobalDairyTrade (GDT) sostiene gli scambi reali globali

How GDT underpins effective global trade

GlobalDairyTrade – underpinning effective global trade

Michael Nolan

28 May 2015





Topics to cover

- How does GDT work
- What GDT provides
- The future for GDT

Connecting sellers and buyers from around the world

8 Sellers

670 bidders across 90 countries



















How does GDT work?



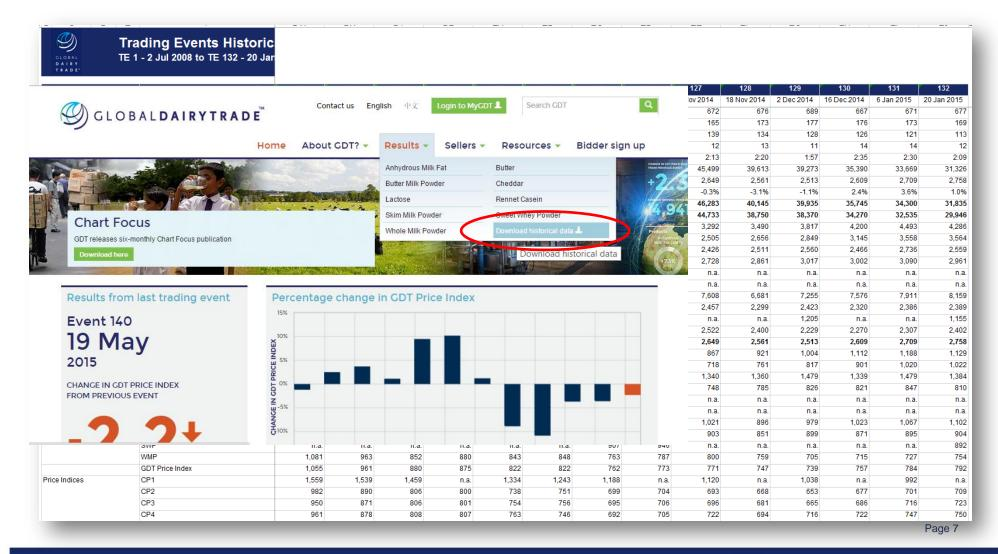
Price announced each bidding round




The results are published immediately



Detailed historical data also available





What does GDT provide?



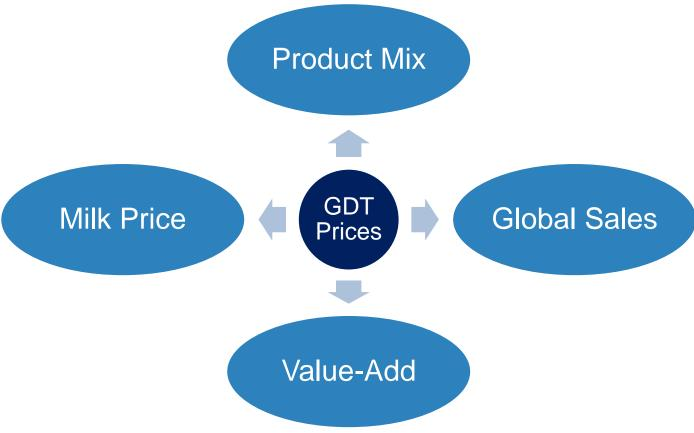
What does GDT provide?



Sellers

- * access to a global pool of buyers
- * and internal benchmark







Buyers

* efficient access to global supply pool



Canada Denmark Russia United Kingdom Lithuania Netherlands Ireland Belarus Germany Belgium Ukraine Poland Mongolia Czech Rep Austria France Armenia Azerbaijan North Korea Spain United States Turkey Japan Malta South Korea Syria Lebanon Afghanistan China Morocco Bahrain Jordan Nepal Pakistan Kuwait Algeria

Libya

Bhutan

Saudi Arabia

Egypt

- Supply access
- Flexible procurement
- Confidence in price paid
- A level playing field

Bangladesh Mexico Taiwan Myanmar Dóminican Rep. India Oman Hong Kong Jamaica Yemen **Philippines** Sudan Thailand Senegal Guyana Guatemala Vietnam Honduras El Salvador Gambia Djibouti Bénin Trinidad & Tobago Costa Rica Venezuela Ivory Coast Ethiopia Sri Lanka Panama Cameroon Malavsia Suriname Singapore

Cayman Islands

New Zealand
Page 11

Indonesia

Tanzania

Brazil Angola

Peru

Sevchelles

Zimbabwe

Mauritius

Australia Chile



Reference for managing price risk



Price reference for derivatives markets



Simple forward pricing mechanism







A credible barometer of global prices

Confidential to Global Dairy Trade Hardings Limited

Barometer for global prices

Internal benchmark for sellers

Risk management reference

- 880,000 MT of product sold ...
- .. to 366 buyers
- 8 dairy product groups
- Wide range of specifications
 - Largest (WMP)
 - Smallest (RenCas)
- Selling 97.5% of total quantity offered





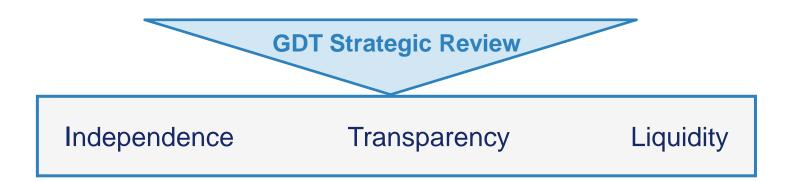
GlobalDairyTrade Price Index over 10 year The GDT Price Index is calculated from the total quar 1,800 1,400 TW/050 1,000 800 400

GDT Opportunities

GLOBAL**DAIRYTRADE**™

GDT operates in a demanding environment

- Constraints in providing further transparency
- The value of price transparency
- GDT's independence
- Growing liquidity in futures markets



GDT opportunities

Independence

Transparency

Liquidity

 Strengthening GDT's governance

- Forecast disclosure regime
- 3. Additional market information

- 4. Continuing discussions with new sellers, new products
- New proposals being developed

Next steps for GDT

GDT Advisory Board



Public consultation





