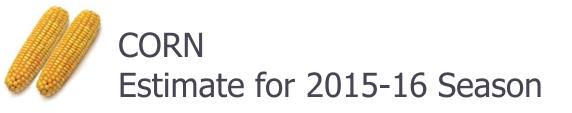
Corn & Soybeans

- Corn (source WASDE)
 - Estimate for the 2015-16 Season
 - Global and US outlook
 - % of World Production and Exports
- Soybeans (source WASDE)
 - Estimate for the 2015-16 Season
 - Global and US outlook
 - % of World Production and Exports
- Corn and Soybeans prices (Source CME)
- Price connections (Clal's processing)
- Focus on Italy (Milan Chamber of Commerce)

MAY 2015



- Global Corn supplies for 2015-16 (new marketing year starting September 1st) are projected at 989.83 Mio t (-0.6% from 2014-15; -0.1% from 2013-14).
- Declines in 2015-16 Corn production are also expected for the U.S, EU, Brazil, Ukraine and Mexico. Corn production is expected higher for China, South Africa, India, Canada, Russia and Argentina.
- U.S. Corn production is projected at 346.22 Mio t, with a lower forecast area and yield. The U.S. Corn yield is projected at 166.8 bushels per acre (= 10.59 tons/hectare), 4.2 bushels from 2014-15.
- More competitive prices and growth in world demand support gains in U.S. exports for 2015-16, but large foreign supplies limit growth in the U.S. share of global trade.
- Corn used to produce ethanol in 2015-16 is expected to be unchanged on the year, while Corn ending stocks are projected lower both in the U.S. (-5.7%) and globally (-0.3%).

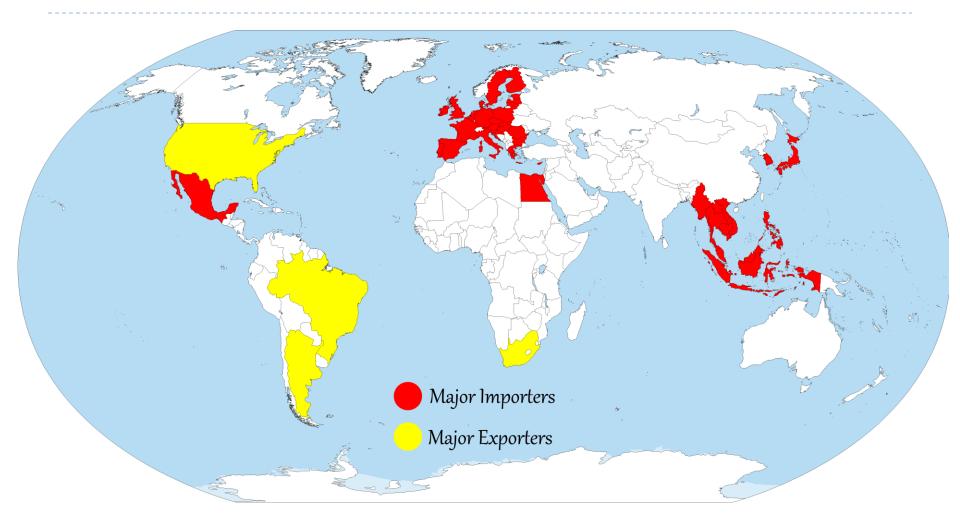


CORN – **Global** and **US** outlook: Estimate for the 2015-16 Season

			Million tons		From 2014-15
	Beginning stocks		192.50		+10.8%
	Production		989.83		-0.6%
E	Total use		990.40		+1.3%
	Ending stocks	Ending stocks		191.94	
		Billic	on bushels	Million tons	From 2014-15
	Beginning stocks		1.85	47.02	+50.3%
	Production		13.63	346.22	-4.1%
	Total use		11.86	301.26	+0.5%
	Export		1.90	48.26	+4.1%
	Ending stocks		1.75	44.35	-5.7%
CORN conversion factors 1 bushel = 0.025 metric ton 1 metric ton = 39.38 bushel	Price projection	3,50	\$/bushel	138 \$/ton	121 €/ton↓
	2014-15	3,6	5 \$/bushel	144 \$/ton	126 €/ton

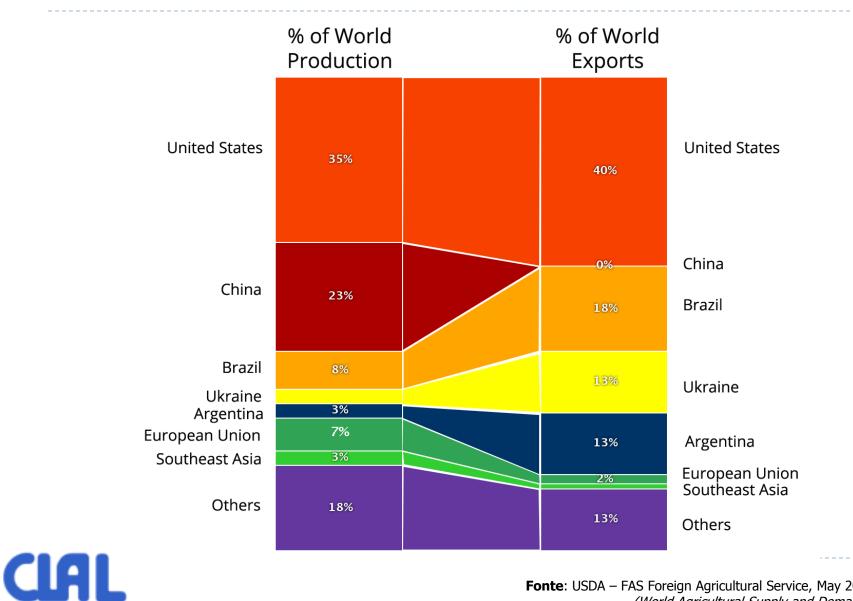
Source: USDA – FAS Foreign Agricultural Service, May 2015 - WASDE (World Agricultural Supply and Demand Estimates)

CORN – **Global** outlook: Major Exporters and Importers





CORN – Global outlook: **Production and Exports**



Fonte: USDA – FAS Foreign Agricultural Service, May 2015 - WASDE (World Agricultural Supply and Demand Estimates)



SOYBEANS

Estimate for 2015-16 Season

- Global Soybean production for 2015-16 (new marketing year starting October 1st) is projected at **317.30 Mio t**, unchanged from 2014-15 and +12% from 2013-14.
- Gains for Brazil, India, Paraguay and Ukraine are offset by reductions for the United States, Argentina and China.
- The Soybean U.S. yield is projected at a trend level of 46 bushels per acre, -1.8 bushels from last year's record. The Argentina Soybean crop is projected lower with lower yields. China Soybean production is projected lower as producers shift to more profitable crops.
- Competition from record supplies in South America is expected to limit U.S.
 exports during the first half of the 2015-16 marketing year.
- China Soybean imports are projected at 77.5 Mio t, +5.4% from 2014-15 and +10.1% from 2013-14.





SOYBEANS – **Global** and **US** outlook: Estimate for the 2015-16 Season

			Million tons		From 2014-15
	Beginning stocks		85.54		+34.9%
	Production	Production		7.30	0.0%
E	Total use	Total use		4.28	+4.1%
	Ending stocks	Ending stocks		96.22	
***		Billio	on bushels	Million tons	From 2014-15
	Beginning stocks		0.35	9.51	+280.4%
	Production		3.85	104.78	-3%
	Total use		1.95	53.19	+0.7%
	Export		1.78	48.31	-1.4%
	Ending stocks		0.50	13.61	+43.1%
SOYBEANS conversion factors 1 bushel = 0.027 metric ton 1 metric ton = 36.74 bushel	Price projection	9.00) \$/bushel	331 \$/ton	291 €/ton ↓
	2014-15 10)5 \$/bushel	369 \$/ton	324 €/ton

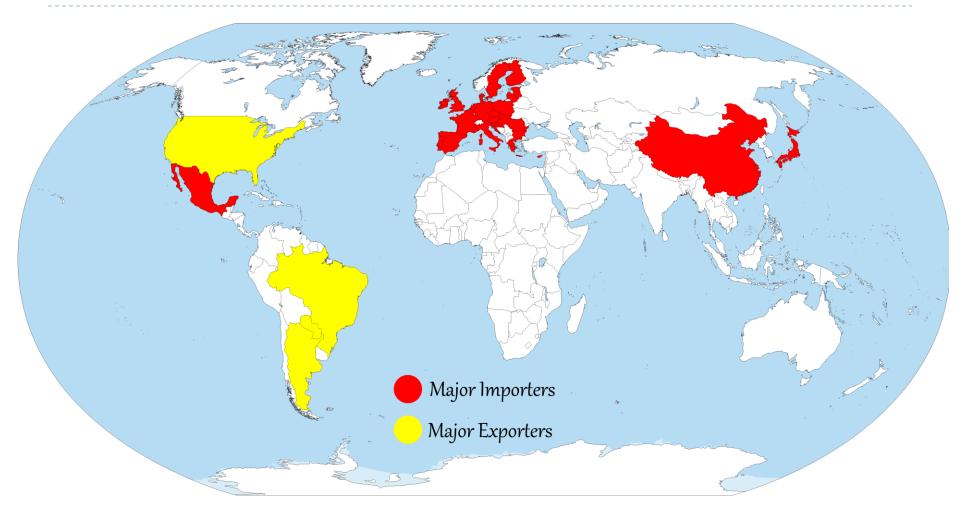


Source: USDA – FAS Foreign Agricultural Service, May 2015 - WASDE (World Agricultural Supply and Demand Estimates)



CIAL

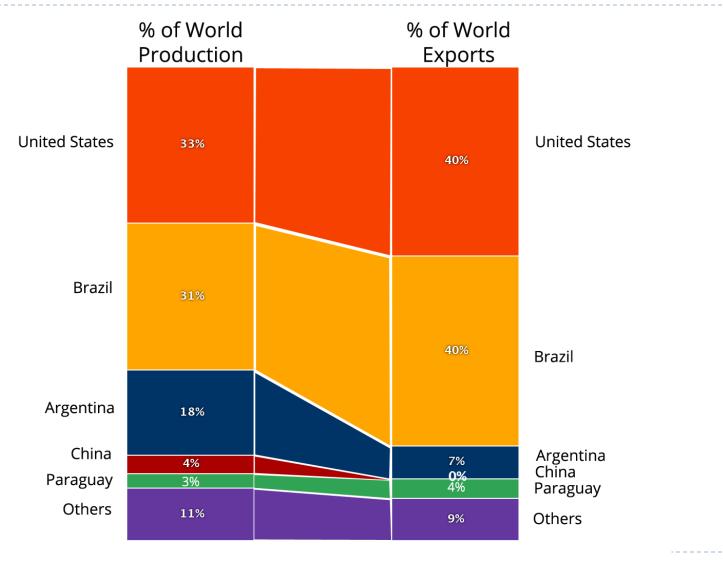
SOYBEANS – **Global** outlook: Major Exporters and Importers





CIAL

SOYBEANS – **Global** outlook: Production and Exports



Fonte: USDA – FAS Foreign Agricultural Service, May 2015 - *WASDE* (*World Agricultural Supply and Demand Estimates*)



• Corn price trend as listed by the <u>CME of Chicago</u>:

CIAI



CME Group Powered by TradingView.com

Update: 2015, May 19th

/ bushel

S



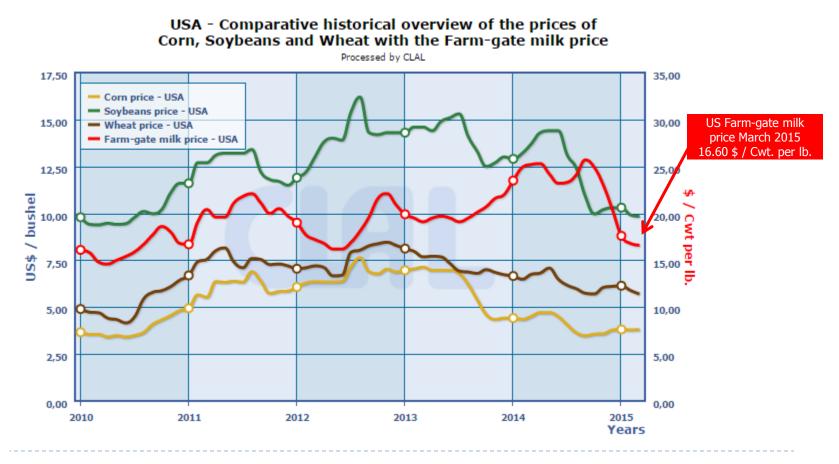
Soybean price trend as listed by the <u>CME of Chicago</u>:



Update: 2015, May 19th

Agricultural and Energy Inputs Correlations

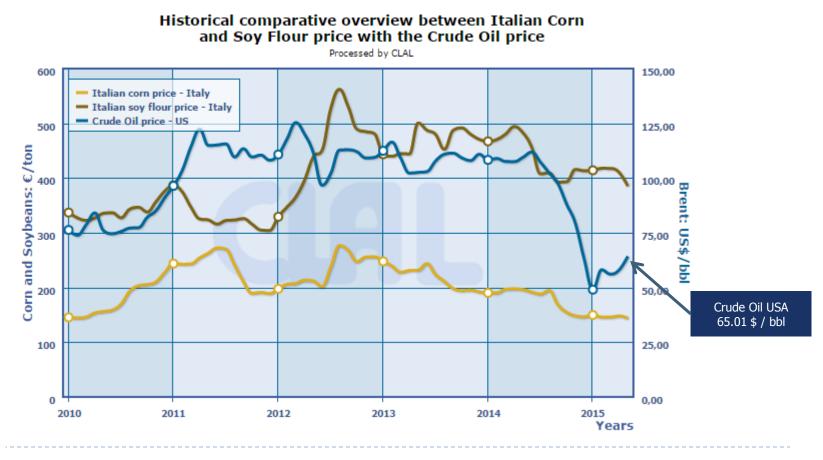
 US – <u>Price comparison</u>: Corn, Soybeans, Wheat and Farm-gate milk price



Update: 2015, May 19th

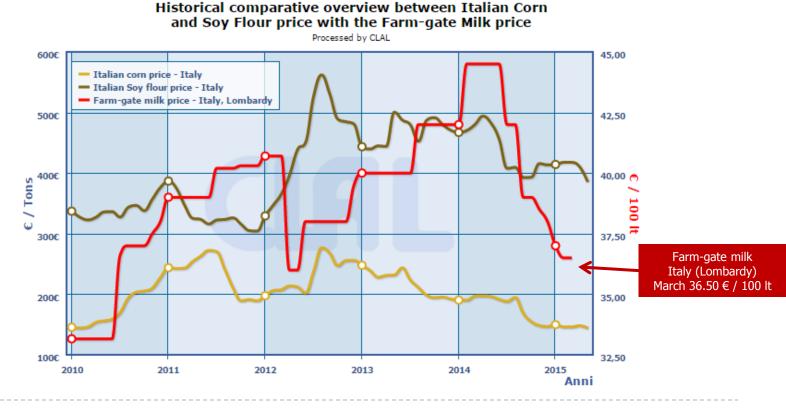
Agricultural and Energy Inputs Correlations

 <u>Price comparison</u>: Corn (Italy), Soy flour (Italy) and Crude Oil (US)



Focus on **Italy** Corn and Soy prices

- National Corn and Soy prices as listed by the Milan Chamber of Commerce, in comparison with the Farm-gate milk price:
 - Italian Corn: 141 ÷ 143 €/ton (-7 € from last month)
 - Italian Soy flour: 374 ÷ 375 €/ton (-40 € from last month)



Update: 2015, May 19th